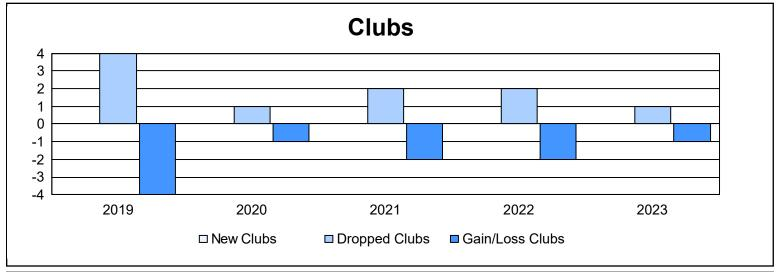
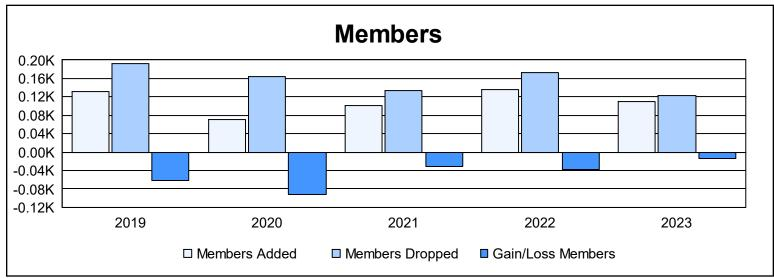
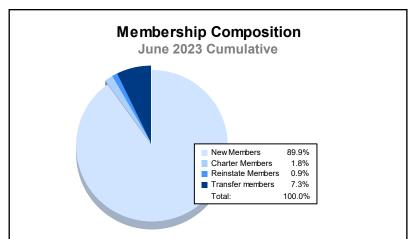
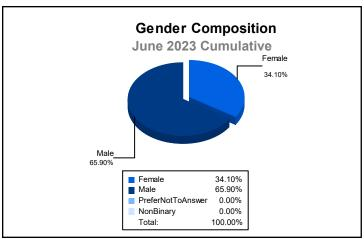
District 31 N As of June 2023 Cumulative

Year	New Clubs	Dropped Clubs	Gain/ Loss Clubs	New Members	Charter Members	Reinstate Members	Transfer Members	Total Member Added	Total Members Dropped	Gain/ Loss Members
2018-2019	0	4	-4	111	3	8	10	132	193	-61
2019-2020	0	1	-1	66	0	3	1	70	163	-93
2020-2021	0	2	-2	76	1	19	6	102	133	-31
2021-2022	0	2	-2	109	1	1	24	135	173	-38
2022-2023	0	1	-1	98	2	1	8	109	123	-14
Average	0	2	-2	92	1	6	10	110	157	-47









MBR0065 Page 2 of 2 5/10/2024 0:28:51PM